

# PRODUCT DATA

FFT Analysis Software BZ-7230 and Tone Assessment Option BZ-7231 for use with Hand-held Analyzers Types 2270 and 2250

Frequency analysis based on the Fast Fourier Transform (FFT) algorithm is the tool of choice for measurement and diagnostics of machinery noise and vibration. The frequency "profile" of a machine is its fingerprint, revealing its sources of noise and vibration and their paths to the measurement position.

With FFT Analysis Software the easy, safe and clever approach of Type 2270/2250 to product design is embodied in the easily visible color display, the very high frequency resolution offered by up to 6400 lines of analysis, the wide dynamic range and the clever tap-and-drag operation of key display and measuring features.

With FFT Analysis Software and FFT-based Tone Assessment Software, objective and subjective tone assessments can be undertaken with the ease of use that the Type 2270/2250 graphical user interface affords.



#### **Uses and Features**

# **USES**

- FFT analysis of sound or vibration
- Tone assessment in accordance with ISO 1996–2 (optional)
- · Machinery troubleshooting
- · Product development
- Quality control
- Automotive component analysis

#### **FEATURES**

- · Hand-held, single-channel, FFT measurement
- Analysis of sound or vibration
- · CCLD input for accelerometers
- · Transducer database
- · Wide dynamic range
- · For transient and continuous signals
- Real-time operation (no data loss)
- · Up to 6400 lines of analysis
- · Resolution down to 16 mHz
- Spans from 100 Hz to 20 kHz in a traditional 1-2-5 sequence
- · Zoom analysis

- · Linear and exponential averaging
- · Internal and external trigger
- · Tachometer function
- · A-weighting in pre- or post-processing
- · Dual overlay spectrum display
- Acceleration, velocity and displacement shown
- Measurements in SI (metric) and UK/US units
- Unit scaling (RMS, Pwr, PSD, ESD, Peak, P-P)
- · Max. hold spectrum
- Compare spectrum to reference spectrum
- · Level limit with output for quality control
- Frequency correction for high precision
- · Auto peak finding
- · Utility software for archiving and viewing data
- Tone generator output
- Signal recording (option)
- · Export signal recording to PULSE for analysis
- PC software for analysis, reporting and archiving

#### **Tone Assessment Features**

- · Tone assessment on hand-held analyzer
- · Measurement quality indicators on tone assessment

# The Type 2270 and 2250 Hand-held Analyzer Family

Type 2270 and 2250 hand-held analyzers are both innovative, 4th generation analyzers from Brüel & Kjær with an award winning design based on extensive research amongst sound and vibration technicians, engineers and consultants from all around the world.

Fig. 1 Left: Type 2270 Right: Type 2250



Type 2270, with its dual-channel measurement capability (when installed with an appropriate dual-channel license), and the single-channel Type 2250, can host many of the same measurement application modules (for further details see the ordering information at the end of this Product Data).

Two such modules are FFT analysis Software BZ-7230 and Tone Assessment Option BZ-7231. The measurement procedure and functionality is the same regardless of the host analyzer and will therefore be described collectively.

For further information on Type 2270, please refer to the Product

Data BP 2199, and for further information on Type 2250, please refer to Product Data BP 2025. Alternatively, visit our website at www.bksv.com to discover the capabilities and versatility of the respective hand-held analyzers.

#### FFT Analysis Software BZ-7230

FFT Analysis Software BZ-7230 is an application installed on the Type 2270/2250 hand-held measurement platform (please refer to page 8 for an overview of Type 2270/2250 hardware and resident software).

The Fast Fourier Transform is a digital signal processing technique that converts a time record into a narrow-band constant bandwidth filtered spectrum. The measurement is defined by specifying a frequency span and a number of lines (or filters). A zoom facility allows you to focus on any part of the frequency range by specifying the centre frequency for the analysis span. BZ-7230 allows resolutions down to 1/64 Hz, when you use a 100 Hz frequency span and 6400 lines of analysis.

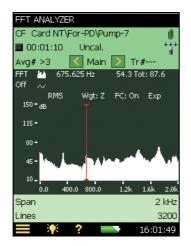
FFT sound and vibration analysis is all about the details, and the beauty of your hand-held analyzer is in its details. It feels secure in your hand, solid in construction and eager to make measurements. The analyzer's high-resolution touch screen colour display brings enhanced usability to FFT analyzers, enabling you to easily switch cursor and display parameters. As many as 6400 lines of FFT are represented on the screen – and simply tapping and dragging the stylus across the screen selects a frequency range to expand your view and see the individual details of your measurement. This is not a 'toy' audio analyzer, you can zoom into the measurement to any desired frequency range with more resolution than anyone could possibly need, see Table 1.

**Table 1**Frequency resolutions available in FFT Analysis Software BZ-7230

		Frequency Resolution (Hz)							
	equency Span	100	200	500	1000	2000	5000	10000	20000
	100	1	2	5	10	20	50	100	200
	200	0.5	1	2.5	5	10	25	50	100
Lines	400	0.25	0.5	1.25	2.5	5	12.5	25	50
of Li	800	0.125	0.25	0.625	1.25	2.5	6.25	12.5	25
No.	1600	0.0625	0.125	0.3125	0.625	1.25	3.125	6.25	12.5
	3200	0.03125	0.0625	0.15625	0.3125	0.625	1.5625	3.125	6.25
	6400	0.015625	0.03125	0.078125	0.15625	0.3125	0.78125	1.5625	3.125

**Note:** The NBW (Noise Bandwidth) equals the Frequency Resolution for the Rectangular window, Hanning weighting makes the NBW of the filters 1.5 × Frequency Resolution. The Record Length is 1/Frequency Resolution

Fig. 2 Spectrum view showing high dynamic range and high frequency resolution



FFT spectrum analysis is ideal for noise or vibration source identification, and the hand-held analyzer combines analysis power with ease of use. It offers 6400 lines of real-time frequency analysis at better that 5 Hz resolution, all the way to the hearing limit of 20 kHz. A tap of the screen turns on the Frequency Correction algorithm, which computes the peak frequencies with approximately ten times better resolution. The wide dynamic range of over 150 dB allows you to measure sound and vibration at the first attempt.

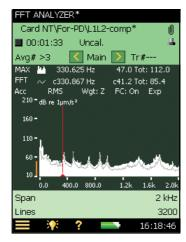
With this kind of frequency and dynamic range, setup is easy. Connect and position your transducer, press the Start/Pause pushbutton and view your spectrum. If you want to zoom in, drag the stylus across the desired frequency span, tap *Zoom* and you can now measure using the correct range – *Easy, Safe, Clever*.

#### **Applications**

FFT Analysis Software BZ-7230 includes the analysis tools and measurement units you need for a wide range of troubleshooting applications.

Attach an accelerometer to an engine mount and measure its movement at idle RPM – as displacement? No problem. Set up the tachometer trigger input and you will see the running speed in the display!

Fig. 3
View showing the overlay of resonance on operation frequencies



Do you want to spot check the output of a random vibration shaker? With the stylus, set the delta cursor for the desired frequency span and read out the Power Spectral Density (PSD). And select  $g^2/Hz$  or  $(m/s^2)^2/Hz$  as your reference units – *Easy, Safe, Clever*.

Do you want to find a component's resonant frequencies? Switch the analyzer's FFT from continuous to transient signals and 'tap' the component to excite its resonances. The internal trigger starts the measurement, and the FFT software will use a rectangular time window to capture the entire transient. Save the 'resonance' spectrum as a reference, then measure a machine's vibration spectrum to see if any resonance lines up with the operational frequencies, see Fig. 3.

## **Product Development**

Product noise and vibration is a common concern for the development engineer, and the FFT analyzer is the tool of choice for noise and vibration testing. With FFT Analysis Software BZ-7230, this tool becomes one of the easiest to use as well.

Fig. 4
Using Type 2250 for product vibration testing



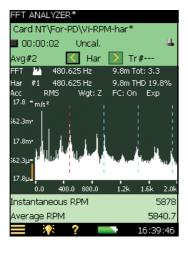
Start by benchmarking competitive or previous generation products. Use the narrow-band analysis with up to 6400 lines to identify precisely the forcing functions and resonances, setting design standards for your next generation product.

During development, you can evaluate component performance to improve your design. The analyzer's dual overlay display makes it easy to compare measurements between design iterations. Utility Software for Hand-held Analyzers BZ-5503 makes it easy to securely archive, view and export data for every measurement in the project – *Easy, Safe, Clever*:

# **Machinery Analysis and Troubleshooting**

The portability of the analyzer platform gives you easy access to any product, lets you recall a baseline reference spectrum, and then compare it instantly with a spectrum you've just measured.

Fig. 5 View showing an RPM readout, with harmonic cursors and vibration measurement units



A preset limit over a range of frequencies can be set to warn of machinery failure. Harmonic and delta cursors help you identify rotational and mesh frequencies, steering you efficiently toward operational deficiencies.

The analyzer's trigger input can even accept a tachometer input – providing a direct readout of RPM (see Fig. 5) with the gear ratio you enter. The unique commentary feature of the analyzer lets you verbally record your field observations and attach them directly to the measurement result. The analyzer's multiuser facility allows you to define user specific configurations and measurement points, so you can organise your field measurements, and the BZ-5503 utility program makes it easy to review the results on your PC.

# **Building Vibration and Noise Measurements**

Type 2270/2250 is already a comprehensive tool for the consultant or engineer. FFT Analysis Software BZ-7230 adds vibration and sound measurement technology that traditional 1/3-octave analysis cannot provide. Low frequencies can be analysed down to  $7\,\mathrm{Hz}$  (at  $-1\,\mathrm{dB}$ ) using the standard Microphone Type 4189 , down to  $0.6\,\mathrm{Hz}$  (at  $-1\,\mathrm{dB}$ ) using optional Microphone Type 4193, and down to  $1.3\,\mathrm{Hz}$  (at -10%) using one of the recommended accelerometers. Now, with suitable transducers, the rumble and rattle of HVAC installations or the contribution of nearby rail or road traffic can easily be measured.

## **Product Quality Testing**

Fig. 6
View showing the Limit
Level (blue line) and
Limit Indicator (blue
arrow) on a frequency
spectrum



FFT Analysis Software, together with your Hand-held Analyzer, is a simple tool to use for quality assurance.

The Limit Level parameter allows you to set a level limit over a frequency range that you determine (using the convenient touch screen interface) so that any measurement result exceeding the limit will activate the Limit Indicator, see Fig. 6.

The ability to precisely set the limit frequency range makes FFT Analysis Software, together with the analyzer, very effective compared to broadband meters.

# Add Recording to the Mix

Sound Recording Option BZ-7226 enables you to record the input signal for later playback or analysis. The recording may be automatic (lasting for the duration of the measurement), or be controlled manually, or last as long as the limit level is exceeded. Pre- and post-recording delays may be set, as well as a duration limit. The recording upper frequency limit can be reduced from the full 20 kHz in four steps to save memory. Sound recording files can be quite large, so you will be directed to store your measurements (and recording) on a memory card in either of the hand-held analyzer's integrated SD or CF memory card slots. The recorded standard format '.wav' files are easily input into other analysis tools, for example the Brüel & Kjær PULSE Analyzer Platform. For more information on PULSE, please contact your local Brüel & Kjær representative or visit www.bksv.com.

# Tone Assessment Option BZ-7231

Noise can be described as tonal if it contains a noticeable or discrete, continuous note. This may include noises such as hums, hiss, screeches, drones, etc., and any such subjective description is open to discussion and contradiction when reported.

ISO 1996-2 (2007) Annex C, "Objective method for assessing the audibility of tones in noise-reference method", provides measurement procedures to be used to verify the audibility of tones and to quantify them. Although the methodology of any standard could be the subject of much discussion, the result of a test carried out in accordance with it, is not.

#### **Automatically Configured for ISO 1996 Assessments**

By its nature, making objective measurements to what is inherently a subjective response to a sound is difficult. Issues such as prominence, amplitude/frequency masking, and calculation of any tonal penalties makes the ISO 1996 assessments more than a simple FFT measurement.

BZ-7231 Tone Assessment Option for Type 2270 and 2250 Hand-held Analyzers running FFT Analysis Software BZ-7230, offers a quick and easy 'in-the-field' objective assessment of tonal noise components, in compliance with ISO 1996 assessments. The facility to carry out the ISO Standard tone assessment on the analyzer with an immediate result offers objective feedback about whether you have 'found the problem' or need to take further measurements.

In addition, the analyzer offers an easy way of setting up the FFT analysis to follow the ISO 1996-2 standard. When this option is selected, the analyzer automatically selects the appropriate measurement configuration. Simply press 'start' and the measurement and analysis are in progress.

## All the Details Available Instantly

On completion of the measurement, the calculation of tonal parameters for all the possible tonal candidates in the analysis takes only a few seconds, after which the following comprehensive list of results can be displayed on the spot:

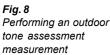
- $K_t$  the value added to the  $L_{Aeq}$  to give the tone-corrected rating level
- $\Delta L_{ta}$  the audibility of all tones found in the same critical band as the selected tone
- L<sub>nn</sub> the Total level of the masking noise in the band containing the selected tone
- L<sub>pti</sub> the Level of the selected tone
- $L_{pt}$  the total Level of all tones in the critical band containing the prominent tone
- Critical Band the start and end of the critical band containing the selected tone

The  $L_{Aeq}$  and other broadband parameters are measured simultaneously by the hand-held analyzer and the tone corrected rating level can be calculated on the spot.

Fig. 7
Typical FFT spectrum
display, showing the
various fields and
parameters



# Subjective Assessment





As the objective measurement result can be comprehensive in its detail, it can also be helpful to have a sound recording of the noise for a non-technical audience to listen to subjectively. Of course, this high quality calibrated recording can be exported to secondary measurement systems for further analysis and documentation. The subjective assessment is also enhanced by the facility to connect headphones to Type 2270/2250 and use the integrated tone generator in the analyzer to compare the tonal noise being analysed with a generated tone at a specific frequency, or even mix the measured and generated tonal elements.

# Subjective Search for Tone Source

For a 'tone hunt', Type 2270/2250 can be used in a manner similar to a hand-held amplifier with headphones connected to the headphone output, and the microphone signal is played through the headphones. You can then amplify the signal in real-time in 1 dB steps. This

enhances the operators hearing to be able to hear low level tones which the complainant may be more tuned to, or in some cases, to deduce a tonal element as being a hearing damage issue, such as tinnitus, rather than anything physically present in the acoustic environment.

## Ease of Operation - Measurement Quality Indicators

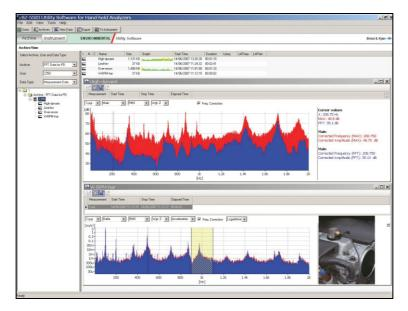
Those familiar with the other Type 2270/2250 applications might remember the incredible dynamic range of the instrument – extending from the instruments noise floor to a peak level of over 140 dB with the Type 4189 microphone. And remember, this is all in one measurement range.

With this kind of frequency and dynamic range, Type 2270/2250 becomes perhaps the first hand-held narrow-band frequency analyzer where you never have to worry about the setup. Put the instrument in position, select the ISO 1996-2 standard and press the Start/Pause push-button, it's that easy. The measurement analysis is also made easy with measurement quality indicators, or smileys, to suggest how to improve the assessment, see Fig. 7.

## Utility Software for Hand-held Analyzers BZ-5503

Once you've taken your measurements you'll need to do something with them. Your handheld analyzer offers the triple storage options of an internal disk, or external Compact Flash (CF) and Secure Device (SD) format memory cards. From there, the included USB cable (or LAN cable on Type 2270) makes the transfer to an archive on your PC, or network location, easy. Alternatively, if you have used an external memory card, just insert it into the computer's card reader.

Fig. 9
A typical BZ-5503
display with
photograph of
measurement
environment



The BZ-5503 Utility program is an all-purpose program that forms the information link to (and from) your analyzer, see Fig. 9. Its primary functions are to manage and archive user data, handle application software updates, upgrades and licensing; and to control the analyzer's data from a PC. It enables you to perform the following:

#### Archiving and Managing Data

- Transfer data and setups from your analyzer to archives on a PC or PC network disk drive
- Transfer data between SD and CF Cards and the archives
- If your analyzer has been set up for multi-users, it will automatically organise archives, data and setups on a per-user basis
- Search archives for data containing measurement and project parameters. For example, you can search for data that contains Total  $L_{Aeq}$ 's above 65 dBA
- Use the extensive preview functions to listen to recordings and annotations, view results and photographs including spectra and profiles
- Export data from archives into Type 7815, 7820 or 7825 for post-processing and reporting software applications
- Export data to Microsoft<sup>®</sup> Excel<sup>®</sup>, or export in XML or delimited text format

## Application Upgrades and Licensing

- Update existing analyzer applications with improvements and added capability
- Install upgrades and additional application licenses when purchased, including time-limited trial licenses
- Maintain an analyzer application software pack legacy

# Control your Analyzer from a PC

- · Create users on your analyzer
- Manage analyzer data (copy, delete, rename)
- Create, edit and transfer setups to your analyzer
- Control the analyzer remotely from a PC connected via USB, LAN (Type 2270 only) or via optional Dial-up CF Card Modem. This is also useful for instructional purposes, using projectors or large screen monitors.

# Type 2270/2250 Hardware and Resident Software

#### Introduction

Your hand-held analyzer has generous hardware and software specifications creating an extremely flexible instrument to cover your current and future measurement and analysis needs, ranging, for example, from the traditional uses in assessing environmental and workplace noise to industrial quality control and development. The hand-held analyzer is a technological platform for realising measurement applications in a compact and robust hand-held instrument.

This Product Data describes FFT Analysis Software BZ-7230 and FFT-based Tone Assessment Software BZ-7231, one of a suite of software applications available your hand-held analyzer. All instruments come with the Sound Level Meter Software (BZ-7222) enabled. This makes the analyzer into a modern Class 1 Sound Level Meter (SLM). It fulfills the requirements of the latest standard, IEC 61672–1, as well as earlier standards. Even in its most basic configuration, the analyzer is delivered with a number of pre-defined measurement and display setups tailored to suit specific requirements.

#### **Optional Software Modules**

As a platform, the analyzer allows you to choose different combinations of software modules (applications). Additional applications can be purchased when needed and are delivered as easily installed licenses and the software can be used in any combination. In this way your investment in the analyzer platform is securely protected and when your need for measurements and analyses expands, the analyzer can accommodate them. Brüel & Kjær is committed to maintaining an ever-growing range of applications on this platform.

The optional software modules available are:

- Frequency Analysis Software BZ-7223, providing real-time analysis of the 1/1- and 1/3-octave filter bands over a wide frequency range with a dynamic range from the noise floor in each individual band to 140 dB.
- Logging Software BZ-7224, which allows free selection of parameters to log at periods from 1 s to 24 h. Running together with the Sound Level Meter Software, all broadband parameters can be logged. If Frequency Analysis Software is also enabled, spectra can be logged at the same rates. Logging (or noise profiling) is used to develop time histories for use in environmental noise as well as workplace noise assessment and product development.
- Enhanced Logging Software BZ-7225, providing continuous monitoring and logging of periodic reports in addition to the features of Logging Software. Parameters like L<sub>dn</sub> and L<sub>den</sub> are calculated.
- Sound Recording Option BZ-7226, which provides you with a uniquely versatile facility for attaching samples of the actually measured signal to your measurements. This option works with all software modules. The recording uses the measurement transducer, while voice annotations (standard in all modules) use a separate commentary microphone.

• Reverberation Time Software BZ-7227, allows you to perform reverberation time measurements, which are used in assessing acoustics in the workplace, auditoria, halls, public spaces, etc. It can also be used to calculate room corrections for building acoustics and sound power, as well as absorption coefficients.

# Recommended Application Software - For Use on PC

For comprehensive data management and post-process reporting, consider using Type 2270 data together with one of following well-known PC-software packages:

- Type 7815 Noise Explorer Data Viewing software
- Type 7820 Evaluator Environmental Noise software
- Type 7825 Protector Noise at Work software

Noise Explorer, Evaluator and Protector all support a wide range of user-definable graphic and tabular displays. Graphs and tables can be imported into standard Windows<sup>®</sup> applications such as word processors and spreadsheets. Evaluator Type 7820 has built-in calculation algorithms that allow you to produce compound sound level figures from several contributions. Some may have impulse or pure tone penalties, depending on which measurement standard you choose, for example, ISO 1996, DIN 45 645, TA Lärm, NF S 31-010, or BS 4142. (See Product Data BP 1752.) Protector Type 7825 calculates noise exposure according to ISO 9612.2. For situations where only workpoint noise measurements are available, Protector can combine these measurements with a profile of a person's movements, simulating their personal noise exposure. (See Product Data BP 1717.)

## Accredited Calibration and Hardware Maintenance at Brüel & Kjær

For Types 2250 and 2270, you can order accredited calibration and choose between DANAK, A2LA, UKAS, Eichamt (Austria), RvA, ENAC, NATA and Inmetro. We recommend you order accredited calibration together with the new instrument.

Should the technician detect the need for repair during calibration, this can be performed while it is in our hands so you don't have to be without your instrument. You can minimise the risk of unexpected costs by purchasing a hardware maintenance contract with 5 years warranty.

#### **Compliance with Standards**

CE, C	CE-mark indicates compliance with the EMC Directive and Low Voltage Directive. C-Tick mark indicates compliance with the EMC requirements of Australia and New Zealand.
Safety	EN/IEC 61010-1, ANSI/UL 61010-1 and CSA C22.2 No. 1010.1: Safety requirements for electrical equipment for measurement, control and laboratory use.
EMC Emission	EN/IEC 61000–6–3: Generic emission standard for residential, commercial and light industrial environments. CISPR 22: Radio disturbance characteristics of information technology equipment. Class B Limits. FCC Rules, Part 15: Complies with the limits for a Class B digital device. IEC 61672–1, IEC 61260, IEC 60651 and IEC 60804: Instrumentation standards. Complies with Canadian standard ICES–001
EMC Immunity	EN/IEC 61000-6-2: Generic standards – Immunity for industrial environments.  EN/IEC 61326: Electrical equipment for measurement, control and laboratory use – EMC requirements.  IEC 61672-1, IEC 61260, IEC 60651 and IEC 60804: Instrumentation standards.

# Specifications - Type 2270 and 2250 Platforms

These specifications refer to both Type 2270 and Type 2250 unless otherwise stated.

# **DUAL-CHANNEL MEASUREMENTS (TYPE 2270)**

Two independent measurement channels are available on Type 2270 to enable you to measure various acoustic parameters, subject to having a dual-channel application license.

#### REFERENCE ENVIRONMENTAL CONDITIONS

Air Temperature: 23°C Static Pressure: 101.325 kPa Relative Humidity: 50%

#### SUPPLIED MICROPHONE

Type 4189: Prepolarized Free-field 1/2" Condenser Microphone Nominal Open-circuit Sensitivity: 50 mV/Pa (corresponding to -

26 dB re 1 V/Pa) ± 1.5 dB Capacitance: 14 pF (at 250 Hz)

#### **MICROPHONE PREAMPLIFIER ZC-0032** Nominal Preamplifier Attenuation: 0.25 dB

Connector: 10-pin LEMO

Extension Cables: Up to 100 m between the microphone preamplifier and the hand-held analyzer, without degradation of the specifications

Note: EMC is only tested with a 10 m cable (AO-0441-D-100) Accessory Detection: Windscreen UA-1650 can be automatically detected when fitted over ZC-0032

# **MICROPHONE POLARIZATION VOLTAGE**

Selectable: 0 V or 200 V

## TRANSDUCER DATABASE

Transducers are described in a transducer database with information on Serial Number, Preamplifier ID No., Nominal Sensitivity, and CCLD

For microphones, Polarization Voltage, Free-field Type and Capacitance are also included

For accelerometers, Weight is also included.

The analogue hardware is set up automatically in accordance with the selected transducer

#### **CORRECTION FILTERS**

For Microphone Types 4189, 4191, 4193, 4950 and 4952, BZ-7230 is able to correct the frequency response to compensate for sound field and accessories:

Sound Field: Free-field or Diffuse-field (for Type 4952 only: 0° (Top) reference direction and 90° (Side) reference direction)

Accessories (Type 4189 only): None, Windscreen UA-1650 or Outdoor Microphone Kit UA-1404

Accessories (Types 4191 and 4193 only): None or Windscreen UA-1650

Accessories (Type 4950 only): None or Windscreen UA-0237

#### **CALIBRATION**

Initial calibrations for each transducer are stored for comparison with later calibrations

Acoustic: Using Sound Calibrator Type 4231 or custom calibrator. The calibration process automatically detects the calibration level when Sound Calibrator Type 4231 is used

Mechanical: Using Calibrator Exciter Type 4294 or custom calibrator Direct Electrical: Using an external voltage reference

Electrical: Uses internally generated electrical signal combined with a typed-in value of the sensitivity

Calibration History: Up to 20 of the last calibrations made are listed and can be viewed on the instrument

#### **KEYBOARD**

Pushbuttons: 11 keys with backlight, optimised for measurement control and screen navigation

#### **ON-OFF BUTTON**

Function: Press 1s to turn on; press 1s to enter standby; press for more than 5s to switch off

#### TRAFFIC LIGHT

Red, yellow and green LEDs show measurement status and instantaneous overload as follows:

- Yellow LED flashing every 5 s = stopped, ready to measure
- Green LED flashing slowly = awaiting trigger or calibration signal
- · Green LED on constantly = measuring
- Yellow LED flashing slowly = paused, measurement not stored
- Red LED flashing quickly = intermittent overload, calibration failed

#### **DISPLAY**

Type: Transflective back-lit colour touch screen

 $240 \times 320$  dot matrix

Colour Schemes: Five different - optimised for different usage

scenarios (day, night, etc.)

Backlight: Adjustable level and on-time

#### **USER INTERFACE**

Measurement Control: Using pushbuttons on keyboard Setup and Display of Results: Using stylus on touch screen or pushbuttons on keyboard

Lock: Keyboard and touch screen can be locked and unlocked

#### **VOICE ANNOTATIONS**

Voice annotations can be attached to measurements so that verbal comments can be stored together with the measurement

Playback: Playback of voice annotations can be listened to using an earphone/headphones connected to the headphone socket Gain Adjustment: -60 dB to 0 dB

#### **TEXT ANNOTATIONS**

Text annotations can be attached to measurements so that written comments can be stored with the measurement

#### **IMAGE ANNOTATIONS (TYPE 2270 ONLY)**

Image annotations can be attached to measurements. Images can be viewed on the display

#### **DATA MANAGEMENT**

Project Template: Defines the display and measurement setups Project: Measurement data stored with the Project Template

Job: Projects are organised in Jobs

Explorer facilities for easy management of data (copy, cut, paste, delete, rename, view data, open project, create job, set default project name)

# **USB INTERFACE**

USB 1.1 OTG Mini B socket

# **MODEM INTERFACE**

Hayes compatible GSM or standard analogue modems connected through the Compact Flash slot

#### **COMPACT FLASH SOCKET**

For connecting CF memory card, CF modem or CF LAN Interface

#### LAN INTERFACE SOCKET (TYPE 2270 ONLY)

Connector: RJ45 Speed: 10 MB/s Protocol: TCP/IP

# **REAR INPUT SOCKET (TYPE 2270 HAS TWO)**

Connector: Triaxial LEMO used for Direct input as well as input with Constant-Current Line Drive (CCLD) power supply

Input Impedance:  $\geq 1 M\Omega$ 

**Direct Input:** Max. input voltage: ± 14.14 V<sub>Peak</sub>, 10 V<sub>RMS</sub> for sinusoidal input signals, no damage for signals up to ±20 V<sub>Peak</sub>. Source Impedance  $\leq 1 k\Omega$ 

**CCLD Input:** Max. input voltage:  $\pm 7.07\,V_{Peak}$ , (no indication for violation of this level), no damage for signals in the range -10 to +25  $V_{Peak}$ 

CCLD Current/Voltage: 4 mA/25 V

CCLD Cable Break/Short Indication: Checked before and after

TRIGGER SOCKET

Connector: Triaxial LEMO

Max. Input Voltage: ±20 V<sub>Peak</sub>, no damage for signals up to

±50 V<sub>Peak</sub>

Input Impedance: >  $47 \text{ k}\Omega$ 

**OUTPUT SOCKET** 

Connector: Triaxial LEMO

Max. Peak Output Level: ±4.46 V

Output Impedance:  $50 \Omega$ 

**Load Impedance:** >15 k $\Omega$  || <1 nF for <0.2 dB attenuation from DC to 20 kHz, short-circuit proof without affecting the measurement

resuits

Max DC Offset: ±15 mV

**Source:** Input conditioned (gain adjustment –60 dB to 60 dB)

**HEADPHONE SOCKET** 

Connector: 3.5 mm Minijack stereo socket Max. Peak Output Level: ± 1.4 V (no load)

**Output Impedance:**  $32 \Omega$  in each channel, short-circuit proof without

affecting the measurement results

**Sources:** Input conditioned (gain adjustment -60 dB to 60 dB), playback of voice annotations (gain adjustment -60 dB to 0 dB) and playback of recordings (gain adjustment -60 dB to 0 dB)

#### MICROPHONE FOR COMMENTARY

Microphone, which utilises Automatic Gain Control (AGC), is incorporated in underside of instrument. Used to create voice annotations for attaching to measurements

#### **CAMERA (TYPE 2270 ONLY)**

Camera with fixed focus and automatic exposure is incorporated in underside of instrument

Used to create image annotations for attaching to measurements

Image Size: 640×480 Viewfinder Size: 212×160 Format: jpg with exif information

**EXTERNAL DC POWER SUPPLY REQUIREMENTS** 

Used to charge the battery pack in the instrument **Voltage:** 8-24 VDC, ripple voltage < 20 mV

Current Requirement: min. 1.5 A

Power Consumption: < 2.5 W, without battery charging, < 10 W

when charging

Cable Connector: LEMO Type FFA.00, positive at centre pin

**EXTERNAL AC MAIN SUPPLY ADAPTOR** 

Part No.: ZG-0426

**Supply Voltage:** 100 - 120/200 - 240 VAC; 47 - 63 Hz

Connector: 2-pin IEC 320

**BATTERY PACK** 

Part No.: QB-0061 Rechargeable Li-Ion battery

Voltage: 3.7 V

Capacity: 4800 mAh nominal
Typical Operating Time: >8 hours

**Battery Cycle Life:** > 500 complete charge/discharge cycles **Battery Indicator:** Remaining battery capacity and expected working

time may be read out in % and in time

**Battery Fuel Gauge:** The battery is equipped with a built-in fuel gauge, which continuously measures and stores the actual battery capacity in the battery unit

**Charge Time:** In instrument, typically 10 hours from empty at ambient temperatures below 30°C. To protect the battery, charging will be terminated completely at ambient temperatures above 40°C. At 30 to 40°C charging time will be prolonged. With external charger ZG-0444 (optional accessory), typically 5 hours

**Note:** It is not recommended to charge the battery at temperatures below  $0^{\circ}\text{C}$  or over  $50^{\circ}\text{C}$  ( $32^{\circ}\text{F}$  to  $122^{\circ}\text{F}$ ). Doing this will reduce battery lifetime

#### STORAGE SYSTEM

Internal Flash-RAM (non-volatile): 20 MB for user setups and measurement data

External Secure Digital Memory Card (SD-card): For store/recall

of measurement data

**External Compact Flash Memory Card (CF-card):** For store/recall of measurement data

#### **REAL-TIME CLOCK**

Back-up battery powered clock. Drift < 0.45 s per 24 hour period

#### WARM-UP TIME

After reaching equilibrium with the ambient environment and switching on power

From Power Off: <2 minutes

From Standby: < 10 seconds for prepolarized microphones

#### **TEMPERATURE**

IEC 60068-2-1 & IEC 60068-2-2: Environmental Testing. Cold and Dry Heat.

Operating Temperature: -10 to +50°C (14 to 122°F), <0.1 dB Storage Temperature: -25 to +70°C (-13 to +158°F)

#### **HUMIDITY**

IEC 60068–2–78: Damp Heat: 90% RH (non-condensing at 40°C (104°F)).

Effect of Humidity:  $< 0.1 \, dB$  for 0% < RH < 90% (at  $40^{\circ}C$  ( $104^{\circ}F$ ) and  $1 \, kHz$ )

#### **MECHANICAL**

Environmental Protection: IP44

Non-operating:

IEC 60068-2-6: Vibration: 0.3 mm, 20 m/s<sup>2</sup>, 10 - 500 Hz

IEC 60068-2-27: Shock: 1000 m/s<sup>2</sup>

IEC 60068-2-29: Bump: 4000 bumps at 400 m/s<sup>2</sup>

#### **WEIGHT AND DIMENSIONS**

 $650\,g$  (23 oz.) including rechargeable battery

 $300 \times 93 \times 50$  mm (11.8  $\times$  3.7  $\times$  1.9") including preamplifier and

microphone

#### **USERS**

Multi-user concept with login. Users can have their own settings with jobs and projects totally independent of other users

#### **PREFERENCES**

Date, Time and Number formats can be specified per user

#### **LANGUAGE**

User Interface in Catalan, Chinese, Croatian, Czech, Danish, English, Flemish, French, German, Hungarian, Japanese, Italian, Polish, Portuguese, Romanian, Serbian, Slovenian, Spanish, Swedish and Turkish

#### HELP

Concise context-sensitive help in Catalan, Chinese, English, French, German, Italian, Japanese, Polish, Portuguese, Romanian, Serbian, Slovenian and Spanish

# Software Specifications - FFT Analysis Software BZ-7230

Specifications for FFT analysis are given for the hand-held analyzer with software BZ-7230 installed and fitted with one of the recommended transducers (see Table 2)

#### **FFT ANALYSIS**

Sampling Frequency: Downsampling from  $51.2\,\text{kHz}$  Frequency Span:  $100\,\text{Hz},\ 200\,\text{Hz},\ 500\,\text{Hz},\ 1\,\text{kHz},\ 2\,\text{kHz},\ 5\,\text{kHz},$ 

10 kHz, 20 kHz

Lines: 100, 200, 400, 800, 1600, 3200, 6400<sup>1</sup>

Zoom Centre Frequency: Can be set so that the Frequency Span

is placed in the range 0 to 20 kHz **Spectrum:** Averaged and Maximum **Pre-weighting:** Z (none), A, B or C

#### **MEASUREMENT CONTROL**

#### **Manual Start**

**Exponential Averaging:** With an averaging time of up to 999 spectra, measured with Hanning window and 67% overlap **Linear Averaging:** Up to 8388607 spectra measured with Hanning window and 67% overlap

#### **Triggered Start**

**Transient Signal Type:** Linear averaging of up to 32767 triggered spectra measured with rectangular window and 0% overlap **Continuous Signal Type:** Linear averaging of up to 32767 spectra measured with Hanning window and 67% overlap. Up to 32767 spectra are averaged on each trigger

Auto-start: A total of 10 timers allow set up of measurement start

times up to a month in advance Each timer can be repeated

Measurements are automatically stored when completed

#### **TRIGGERS**

**Delay:** From 16383 samples before the trigger time to 300 seconds

after

Hold Off: 0 to 300 s

**Internal Trigger:** Uses the time signal from the measurement transducer. The Internal Level is set in the relevant measurement units

External Trigger: Uses the Trigger Input. The External Level is set in the range -18 to 18 V

Hysteresis (Only for External Trigger): 0 to 10 V Slope (Only for External Trigger): Rising, Falling

**Pull-up (Only for External Trigger):** For Type 2270 and Type 2250 serial numbers above 2479653 the Trigger Input is pulled up to +5 V through a 7.5 kΩ resistor when this parameter field is set to On

#### **MEASUREMENT RANGE**

(See Table 2)

The lower limit of the measurement range is influenced by self-generated random noise and self-generated tones called spurious signals. The influence of the random part can be reduced to a level below the spurious signals by selecting a small analysis bandwidth (small span and many lines). Therefore, the lower limit is specified as the maximum Peak level of the spurious signal lines. BZ-7230 has only one measuring range but the spurious level depends on the peak level of the signal. Therefore, two specifications are given. One for high levels, where the upper limit is the overload limit, and one for low levels.

The Typical Frequency Response shows the ±1 dB limits for Direct Input and microphones, and the ±10 % limits for accelerometers

#### **RPM MEASUREMENT**

RPM is measured on the signal connected to Trigger input when Tacho is set to  ${\it On}$ 

Range: 1 to 6000000 RPM

Instantaneous RPM: Instantaneous RPM is only displayed (and not

stored)

**Average RPM:** Displayed and stored together with each Spectrum result. In Linear Averaging it is an average over the same time as the spectrum. In Exponential Averaging it is the last measured RPM **Gear Ratio:** 10<sup>-5</sup> to 10<sup>38</sup>. The displayed RPM's are the measured RPM's divided by the RPM Gear Ratio.

#### **OVERLOAD**

**Instantaneous Overload:** Displayed as an icon and indicated by the Traffic Light

**Spectrum Overload:** Displayed and stored with each Spectrum result

#### **DISPLAY SPECTRA**

Two spectra superimposed

Scaling: RMS, Peak, Peak-to-Peak, Power, PSD, ESD Reference Spectrum: Compare spectrum to stored (measured)

Axis: Logarithmic and Linear Y-axis, Linear X-axis

X-axis: Display full frequency range or expand the X-axis until only

20 FFT lines are displayed. Scroll available

Y-axis Display Range: 5, 10, 20, 40, 60, 80, 100, 120, 140, 160,

180 or 200 dB. Auto-zoom or Auto-scale available **Digital Post-weighting:** Z (none) or A-weighting

#### **DISPLAY PARAMETERS**

Sound: Sound Pressure Level in dB

Table 2 Measurement ranges with the recommended transducers

Transducer	Nominal Sensitivity	Spurious Free Dynamic Range for High Levels	Spurious Free Dynamic Range for Low Levels	Typical Frequency Response Extended Low Frequency On/Off
Direct Input	1 V/V	3 μV - 14.1 V <sub>Peak</sub>	300 nV - 75 mV <sub>Peak</sub>	1.5/6.3 Hz - 20 kHz
4189	50 mV/Pa	10 dB - 143 dB <sub>Peak</sub>	-10 dB - 97.5 dB <sub>Peak</sub>	6.8/7.8 Hz - 20 kHz
4191	12.5 mV/Pa	22 dB - 155 dB <sub>Peak</sub>	2 dB - 109.5 dB <sub>Peak</sub>	3.6/6.6 Hz - 20 kHz
4193	12.5 mV/Pa	22 dB - 155 dB <sub>Peak</sub>	2 dB - 109.5 dB <sub>Peak</sub>	0.56/6.3 Hz - 20 kHz
4950	50 mV/Pa	10 dB - 143 dB <sub>Peak</sub>	-10 dB - 97.5 dB <sub>Peak</sub>	4.3/6.3 Hz - 19 kHz
4952	31.6 mV/Pa	14 dB - 146 dB <sub>Peak</sub>	-6 dB - 101.5 dB <sub>Peak</sub>	4.3/6.3 Hz - 14 kHz
4397-A	1 mV/ms <sup>-2</sup>	3 mms <sup>-2</sup> – 7.1 kms <sup>-2</sup> <sub>Peak</sub>	300 μms <sup>-2</sup> – 75 ms <sup>-2</sup> <sub>Peak</sub>	1.25/6.3 Hz - 20 kHz
4513	1 mV/ms <sup>-2</sup>	$3  \text{mms}^{-2} - 7.1  \text{kms}^{-2}_{\text{Peak}}$	300 μms <sup>-2</sup> – 75 ms <sup>-2</sup> <sub>Peak</sub>	1.25/6.3 Hz - 10 kHz
4513-001	10 mV/ms <sup>-2</sup>	300 μms <sup>-2</sup> – 710 ms <sup>-2</sup> <sub>Peak</sub>	30 μms <sup>-2</sup> – 7.5 ms <sup>-2</sup> <sub>Peak</sub>	1.25/6.3 Hz - 10 kHz
4513-002	50 mV/ms <sup>-2</sup>	60 μms <sup>-2</sup> – 141 ms <sup>-2</sup> <sub>Peak</sub>	6 μms <sup>-2</sup> – 1.5 ms <sup>-2</sup> <sub>Peak</sub>	1.25/6.3 Hz - 10 kHz

<sup>1.</sup> The actual number of lines is one more than stated, to provide symmetry around the centre frequency.

 $\begin{tabular}{ll} \begin{tabular}{ll} \beg$ 

Direct: Voltage in dB or V

#### **CURSORS**

Readings: Total level within the spectrum.

Frequency Correction: For spectra measured with a Hanning Window, spectral peaks are interpolated to a higher precision

Main: Reads level versus frequency

**Symmetrical Delta and Delta:** Defines lower and upper frequency limit for any part of the spectrum and calculates the level sum within that frequency range

**Harmonic:** Identifies fundamental frequency and harmonics in the spectrum and calculates the Total Harmonic Distortion<sup>2</sup> (THD) **Reference:** Reads the difference between the main cursor Y-value

and the reference cursor Y-value

#### LIMIT LEVEL CHECK

Limit Level: Determines the level at which the spectrum is checked Limit Range: Determines the frequency range for the limit level check

**Indication:** Two indicators are displayed, latched and instantaneous When the spectrum exceeds the limit level, a recording can be started (license for BZ-7226 required) and a 3.3 V DC signal can be output at the Output Socket

#### **Sound Level Meter Parameters**

Sound level meter (broadband) parameters are measured simultaneously with the FFT parameters. However, their measurement starts when the Start/Pause pushbutton is pressed and ends at the nearest whole second after the end of the FFT measurement

Specifications for the Sound Level Meter parameters apply to Handheld Analyzer Type 2270/2250 fitted with Microphone Type 4189 and Microphone Preamplifier ZC-0032

#### **SELF-GENERATED NOISE LEVEL**

Typical values at 23°C for nominal microphone open-circuit sensitivity:

Weighting	Microphone	Electrical	Total
"A"	14.6 dB	12.4 dB	16.6 dB
"B"	13.4 dB	11.5 dB	15.6 dB
"C"	13.5 dB	12.9 dB	16.2 dB
"Z" 5 Hz–20 kHz	15.3 dB	18.3 dB	20.1 dB
"Z" 3 Hz-20 kHz	15.3 dB	25.5 dB	25.9 dB

<sup>2.</sup> Total Harmonic Distortion (THD) is the sum (in %) of all the harmonics relative to the sum of the fundamental and all the harmonics.

Conforms with the following National and International Standards:

- IEC 61672-1 (2002-05) Class 1
- IEC 60651 (1979) plus Amendment 1 (1993–02) and Amendment 2 (2000–10). Type 1
- IEC 60804 (2000-10), Type 1
- DIN 45657 (1997–07)
- ANSIS1.4-1983 plus ANSI S1.4A-1985 Amendment, Type 1
- ANSI S1.43-1997, Type 1

**Note:** The International IEC Standards are adopted as European standards by CENELEC. When this happens, the letters IEC are replaced with EN and the number is retained. The analyzer also conforms to these EN Standards

#### **DETECTORS**

Parallel Detectors on every measurement:

**A- or B-weighted** (switchable) broadband detector channel with 'Fast' time weighting, one linearly averaging detector and one peak detector

**C- or Z-weighted** (switchable) as for A- or B-weighted **Overload Detector:** Monitors the overload outputs of all the frequency weighted channels

#### **MEASUREMENTS**

X = frequency weightings A or B Y = frequency weightings C or Z V = frequency weightings A, B, C or Z

For Display and Storage

#### Only for Display as Numbers or Quasi-analogue Bars

 $L_{XF}$   $L_{YF}$ 

### **MEASURING RANGES**

When using Microphone Type 4189:

Dynamic Range: From typical noise floor to max. level for a 1 kHz

pure tone signal, A-weighted: 16.6 to 140 dB

Primary Indicator Range: In accordance with IEC 60651, A-

weighted: 23.5 dB to 123 dB

Linearity Range: In accordance with IEC 60804,

A-weighted: 21.4 dB to 140 dB

Linear Operating Range: In accordance with IEC 61672, A-

weighted: 1 kHz: 24.8 dB to 140 dB

Peak C Range: In accordance with IEC 61672: 42.3 dB to 143 dB

# Software Specifications - Tone Assessment Option BZ-7231

#### **LICENSE**

Tone Assessment Option BZ-7231 is enabled with a separate license and can be used with the FFT template

#### **STANDARD**

Tone assessment is based on the measured FFT spectrum in accordance with "ISO 1996:2007 Acoustics – Description, assessment and measurement of environmental noise – part 2: Determination of environmental noise levels. Annex C (informative) Objective method for assessing the audibility of tones in noise – Reference method"

#### SPECTRA ASSESSED

Any displayed sound FFT spectrum (FFT, Ref or Max) may be assessed

Assessment is made as post-processing, i.e., when measurement is paused or stopped

#### SETUP ACCORDING TO STANDARD

**Default Setup:** Setups in violation of the standard are indicated as such on the display, you may then accept to apply the default setup Tone assessment will be made if possible, in spite of standard violations

Tone Seek Criterion: 0.1 to 4.0 dB in 0.1 dB steps

#### TONE AT CURSOR

A sinusoidal tone is available at the Headphone output, to help confirm identified tones

Frequency: Selected by the Main cursor

**Gain:**  $-70 \, dB$  to  $+10 \, dB$ 

**Options:** The generated tone may be mixed with the input signal, please refer to the Preferences/Headphone Settings

#### TONE ASSESSMENT CURSOR

All tones found are indicated in the display

The Tone cursor is initially placed at the most prominent tone, and may then be stepped through the tones found

You can also use the Main cursor to step through the tones

#### **RESULTS**

Results are displayed in the Tone Parameter panel and in the Value panel

They are not saved with the measurement

All Tones: Frequency, Tone level  $L_{pti}$ , Masking noise level  $L_{pn}$ ,

Audibility  $\Delta L_{ta}$ , Critical Band CB **Most Prominent Tone:** Tone Level  $L_{nt}$ , Adjustment  $K_t$ 

#### **QUALITY INDICATORS**

In the display, a quality indicator (smiley) will indicate that a hint is available for tone assessment quality. Click on the indicator to see the hint

# Software Specifications – Sound Recording Option BZ-7226

#### RECORDING

Recording Option BZ-7226 is enabled with a separate license Recording requires a CF- or SD-Card for data storage

#### RECORDED SIGNAL

The Z-weighted signal from the measurement transducer

#### **AUTOMATIC GAIN CONTROL**

The average level of the signal is kept within a 40 dB range, or the gain can be fixed

#### SAMPLING RATE AND PRE-RECORDING

The signal is buffered for the pre-recording of sound. This allows the beginnings of events to be recorded even if they are only detected later

Sampling Rate (kHz)	Maximum Pre-recording (s)	Sound Quality	Memory (KB/s)
8	100	Low	16
16	50	Fair	32
24	30	Medium	48
48	10	High	96

Manual Control of Recording: Recording can be manually started and stopped during a measurement using a pushbutton Automatic Control of Recording: Start of recording when

measurement is started. Minimum and Maximum recording time can be preset

Limit Level: Recording is started when the Limit Level is exceeded

#### PLAYBACK

Playback of sound recordings can be listened to using the earphone/ headphones connected to the headphone socket

#### RECORDING FORMAT

The recording format is 16-bit wave files (extension .wav) attached to the data in the project, easily played-back afterwards on a PC using BZ-5503, Type 7815 or 7820. Calibration information is stored in the wav file, allowing PULSE to analyse the recordings

# Software Specifications - Utility Software for Hand-held Analyzers BZ-5503

BZ-5503 is included with the Hand-held Analyzer for easy synchronisation of setups and data between PC and Analyzer. BZ-5503 is supplied on CD-ROM BZ-5298

# ON-LINE DISPLAY OF TYPE 2270/2250 DATA

Measurements on the analyzer can be controlled from the PC and displayed on-line with the PC, using the same user interface on the PC as on the analyzer

#### **DATA MANAGEMENT**

**Explorer:** Facilities for easy management of Instruments, Users, Jobs, Projects and Project Templates (copy, cut, paste, delete, rename, create)

**Data Viewer:** View measurement data (content of projects). Graphics and data can be copied to Windows<sup>®</sup> clipboard

**Template Editor:** Editor for changing setups in Project Templates **Synchronisation:** Project Templates and Projects for a specific user can be synchronised between PC and analyzer

#### **USERS**

Users of the analyzer can be created or deleted

#### **EXPORT FACILITIES**

**Excel:** FFT Projects can be exported to Microsoft<sup>®</sup> Excel<sup>®</sup> **Type 7815/20:** FFT Projects can be exported to Noise Explorer Type 7815, Evaluator Type 7820

# HAND-HELD ANALYZER SOFTWARE UPGRADES AND LICENSES

Utility software controls the analyzer software upgrades and licensing of the analyzer applications

# INTERFACE TO HAND-HELD ANALYZER

USB ver. 1.1 or Hayes compatible GSM or standard analogue modem

#### PC REQUIREMENT

Operating System: Windows® 2000/XP/.NET

Recommended PC: Pentium<sup>®</sup> III (or equivalent) processor, 512 Mbyte RAM, SVGA graphics display/adaptor, sound card, CD

ROM drive, mouse, USB, Windows® XP

# **Ordering Information**

2270-H-002	Hand-held Analyzer Type 2270 with BZ-7222 Sound	2270-H-003	Hand-held Analyzer Type 2270 wi
	Level Meter and BZ-7230 FFT Analysis Software		Level Meter Software, BZ-7223 F
2250-H-002	Hand-held Analyzer Type 2250 with BZ-7222 Sound		Software, BZ-7226 Sound Record
	Level Meter and BZ-7230 FFT Analysis Software		BZ-7230 FFT Analysis Software
Included with	2270-H-002 and 2250-H-002:	2250-H-003	Hand-held Analyzer Type 2250 wi
• Type 4189:	Prepolarized Free-field 1/2" Microphone		Level Meter Software, BZ-7223 F
70 0000 11			0 (

 ZC-0032: Microphone Preamplifier · BZ-7222: Sound Level Meter software

• BZ-7230: FFT Analysis Software

· KE-0440: Travel Bag

• KE-0441: Protective Cover for Hand-held Analyzer

• DH-0696: Wrist Strap

• UA-1650: 90 mm dia. Windscreen with AutoDetect • UA-1651: Tripod Extension for Hand-held Analyzer

• UA-1654: 5 Extra Styli

• UA-1673: Adaptor for Standard Tripod Mount

• QB-0061: Battery Pack

• ZG-0426: Mains Power Supply

• AO-1476: USB Standard A to USB Mini B Interface Cable, 1.8 m

• HT-0015: Earphones

• BZ-5298: Environmental Software, including BZ-5503 Utility Software for Hand-held Analyzers

• FB-0679: Hinged Cover for Hand-held Analyzer

vith BZ-7222 Sound Frequency Analysis ording Option and

with BZ-7222 Sound Frequency Analysis Software, BZ-7226 Sound Recording Option and BZ-7230 FFT Analysis Software

Included with 2270-H-003 and 2250-H-003:

• Type 4189: Prepolarized Free-field 1/2" Microphone

• ZC-0032: Microphone Preamplifier • BZ-7222: Sound Level Meter software • BZ-7223: 2250 Frequency Analysis Software • BZ-7226: 2250 Sound Recording Option

• BZ-7230: FFT Analysis Software

· KE-0440: Travel Bag

• KE-0441: Protective Cover for Hand-held Analyzer

· DH-0696: Wrist Strap

• UA-1650: 90 mm dia. Windscreen with AutoDetect • UA-1651: Tripod Extension for Hand-held Analyzer

• UA-1654: 5 Extra Styli

· UA-1673: Adaptor for Standard Tripod Mount

· QB-0061: Battery Pack

· ZG-0426: Mains Power Supply

• AO-1476: USB Standard A to USB Mini B Interface Cable, 1.8 m

· HT-0015: Earphones

ZG-0444

· BZ-5298: Environmental Software, including BZ-5503 Utility Software for Hand-held Analyzers

• UL-1009: SD Memory Card for Hand-held Analyzers

• FB-0679: Hinged Cover for Hand-held Analyzer

#### SOFTWARE MODULES AVAILABLE SEPARATELY

BZ-7230	FFT Analysis Software
BZ-7231	Tone Assessment Option
BZ-7223	Frequency Analysis Software
BZ-7224	Logging Software
BZ-7225	Enhanced Logging Software
BZ-7225-UPG	Upgrade from Logging Software BZ-7224 to
	Enhanced Logging Software BZ-7225 (does not
	include memory card)
BZ-7226	Sound Recording Option
BZ-7227	Reverberation Time Software
CALIBRATION	
Type 4294	Calibration Exciter
Type 4231	Sound Calibrator (fits in KE-0440)
Type 4226	Multifunction Acoustic Calibrator

Type 7820

CALIBRATION		
Type 4294	Calibration Exciter	
Type 4231	Sound Calibrator (fits in KE-0440)	
Type 4226	Multifunction Acoustic Calibrator	
Type 4228	Pistonphone	
2270-CAI	Accredited Initial Calibration of Type 2270	
2270-CAF	Accredited Calibration of Type 2270	
2270-CTF	Traceable Calibration of Type 2270	
2270-TCF	Conformance Test of Type 2270, with certificate	
2250-CAI	Accredited Initial Calibration of Type 2250	
2250-CAF	Accredited Calibration of Type 2250	
2250-CTF	Traceable Calibration of Type 2250	
2250-TCF	Conformance Test of Type 2250, with certificate	
4513-CAF	IEPE Accelerometer, Accredited Calibration	
4513-CTF	IEPE Accelerometer, Traceable Calibration	
PC SOFTWARE		

	_
BZ-5503	Utility Software for Hand-held Analyzer Type 2250
	(supplied as standard with Type 2250)
Type 7815	Noise Explorer – data viewing software

Evaluator - data viewing and calculation software

#### **MEASUREMENT ACCESSORIES**

MEAGOREMEN	AGGEGGGKIEG
Type 4513	Accelerometer, general purpose, with 1 mV/ms <sup>-2</sup>
	sensitivity and 10-32 UNF connection
Type 4513-001	Accelerometer, suitable for low level measurement,
	10 mV/ms <sup>-2</sup> and 10-32 UNF connection
Type 4513-002	Accelerometer, suitable for very low level
	measurement, 50 mV/ms <sup>-2</sup> and 10-32 UNF
	connection
Type 4397-A	Accelerometer, with 1 mV/ms <sup>-2</sup> sensitivity, suitable
	for high frequency and high level measurement, with
	M3 connection
AO-0701-D-030	Accelerometer cable, LEMO to M3, length 3 m (10 ft)
AO-0702-D-030	Accelerometer cable, LEMO to 10-32 UNF, length
	3 m (10 ft)
YJ-0216	Beeswax for mounting accelerometer
QS-0007	Tube of Cyanoacrylate Adhesive
UA-0642	Mounting magnet for accelerometer 10-32 UNF
	mounting
UA-1077	Mounting magnet for accelerometer M3 mounting
AO-0697-015	Microphone Extension Cable, 10-pin LEMO, length
	1.5 m (5 ft)
AO-0697-030	Microphone Extension Cable, 10-pin LEMO, length
	3 m (10 ft)
AO-0697-100	Microphone Extension Cable, 10-pin LEMO, length
	10 m (33 ft)
UA-0801	Small Tripod
UA-1317	Microphone Holder
UL-1009	SD Memory Card
UL-1013	CF Memory Card

Charger for QB-0061 Battery Pack

Microsoft, Windows and Excel are registered trademarks of Microsoft Corporation in the United States and/or other countries · Pentium is a registered trademark of Intel Corporation or its subsidiaries in the United States and/or other countries countries

Brüel & Kjær reserves the right to change specifications and accessories without notice.

HEADQUARTERS: DK-2850 Nærum · Denmark · Telephone: +45 4580 0500 Fax: +45 4580 1405 · www.bksv.com · info@bksv.com

Australia (+61) 2 9889-8888 · Austria (+43) 1 865 74 00 · Brazil (+55) 11 5188-8161 Canada (+1) 514 695-8225 · China (+86) 10 680 29906 · Czech Republic (+420) 2 6702 1100 Finland (+358) 9-755 950 · France (+33) 169 90 71 00 · Germany (+49) 421 17 87 0 Hong Kong (+852) 2548 7486 · Hungary (+36) 1 215 83 05 · Ireland (+353) 1807 4083 Italy (+39) 0257 68061 · Japan (+81) 3 5715 1612 · Republic of Korea (+82) 2 3473 0605 Netherlands (+31) 318 55 9290 · Norway (+47) 66 77 1155 · Poland (+48) 22 816 75 56 Portugal (+351) 21 4169 040 · Singapore (+65) 6377 4512 · Slovak Republic (+421) 25 443 0701 Spain (+34) 91 659 0820 · Sweden (+46) 33 225 622 · Switzerland (+41) 44 8807 035 Taiwan (+886) 2 2502 7255 · United Kingdom (+44) 14 38 739 000 · USA (+1) 800 332 2040

